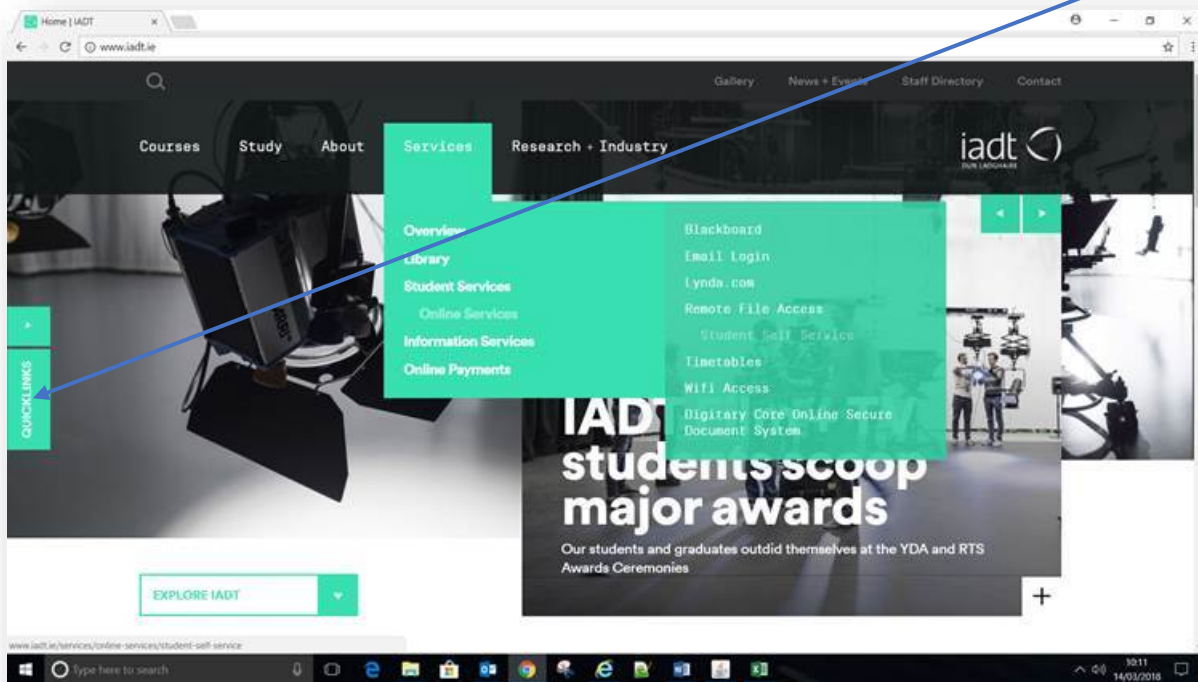
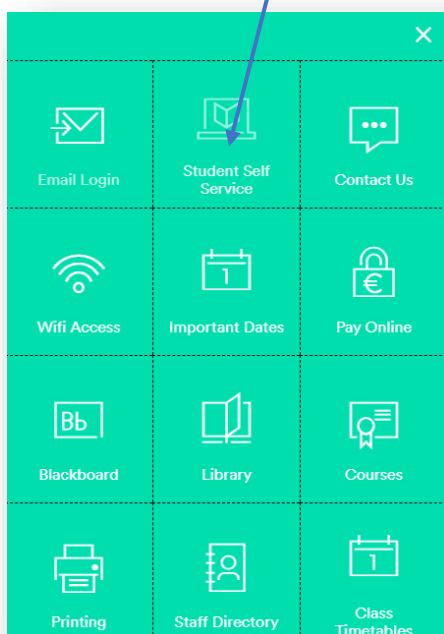


How to Access your Results Online

Go to www.iadt.ie and, on the left hand side of the page, click on **Quicklinks**




Choose **Student Self Service**



Alternatively, just click https://ssb.ancheim.ie/iadt/app/twbkwbis.P_WWWLogin - this is the screen you'll see



User Login

 Please enter your Student Number or Employee Number and Personal Identification Number (PIN). When finished, click Login.

New Students

1. First time log on: PIN = Your D.O.B. in DDMMYY format.
2. Enter answer for security question.
3. Choose new PIN. It must be 6 numbers

Returning Students

Enter previously created PIN. Warning you are allowed max. 3 attempts before logout!
If you still have problems, please email support@iadt.ie for help.

Faculty & Staff

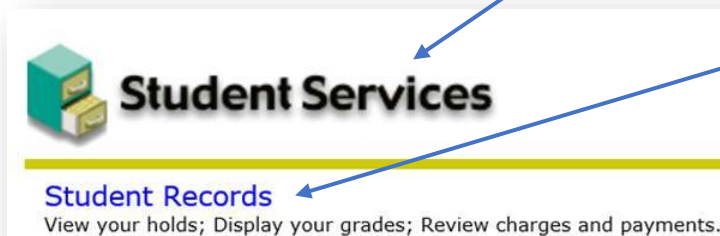
- Use DL and your 6 digit employee number (eg DL001234) as your User ID. Contact your school for your PIN if you have not logged on before.
When you are finished, please Exit and close your browser to protect your privacy.

User ID:

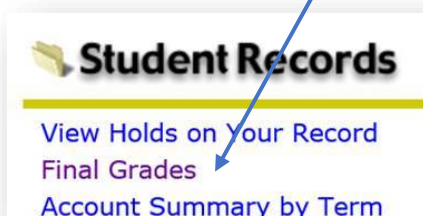
PIN:

- In the **User ID** box, insert your Student Number, N00123456
- In the **PIN** box, insert your PIN number that you set when you registered. You will be sent a reminder of your PIN prior to the exams session.

Once you are in, click on **Student Services** and then **Student Records**



Then click on **Final Grades**



If you have any issues accessing your results, make sure you have followed these instructions systematically, and then, if you still cannot access them, please contact the Exams Office.